

VIS

CHICAGOLAND

CT

AM

D

Armor March-April 2004



\mathbf{W} elcome to the Dog Days of Sum-

mer!

According to Wikipedia, they are the hot, sultry days of summer. They were historically the period following the heliacal rising of the star system Sirius (known colloquially as the "Dog Star"), which Hellenistic astrology connected with heat, drought, sudden thunderstorms, lethargy, fever, mad dogs, and bad luck. They are now taken to be the hottest, most uncomfortable part of summer in the Northern Hemisphere.

So I hope you are staying cool and working on models, perhaps in a nice cool basement?

At last months meeting we had a great response for our call to bring your oldest model, and there were some doozys! Its great to be reminded of where we started and how much fun we had. I think that since we are meeting every month to talk and show our models, that we are still enjoying the hobby. This month, at Chuck's suggestion, will be "All Star" month. Everyone should bring in their best one or two works, not necessarily their highest awarded or medal winners, but the ones that each member consider their best work, regardless of age. It should make for some great stories!

The Shirt order is done and I will have them at the August meeting. I will send out the list to those who have ordered in the meeting "Reminder" notice next week.

I hope you can find the time to explore some of the links provided below.

Hope to see you at the meeting

Cheers

Stan

Our next meeting is scheduled for Saturday **10am August 12th @ the Cantigny Medill room** Watch for the reminder to verify.

July '23 Meeting Notes

Welcome - 13 members attended in the MeDill room

• Treasure's report— \$35 for Nimcon award; \$30 for our website.

AMPS Int show was a *huge* success!

- 2023 Meeting list Next Month (AUG)? Back at the Medill room again
- Dan Tisoncik Garage sale went well and his remaining books are on sale. Contact Ron

Damratowski for details. (see the newsletter)

- Book auction today? Yes we had a small auction
- Model auction courtesy of John Wendt
- Newsletter has a summary of 1944 events if you need an idea.
- New business?

Show & Tell



From John Wendt

NICON was an enjoyable afternoon for me. This is the 1/72 Meng Leopard 2A7 that I started back in January...done as a Ukrainian version.



I wanted to suggest to the guys who would consider using aftermarket Individual track links to consider Jeff Herne's company SC3D (Scale Colors 3D) his selection of 3D Printed Tracks are growing beyond big Germans and Sherman variants and they hang just like my old favorite-Fruils. He had a table at NIMO where I picked up a set of T66 HVSS for an M51 project (Anniversary of Yom Kippur) I'm looking forward to building. Nice stuff. His web site is: <u>www.scalecolors.com/</u> and if you remember Jeff he has been a very active modeler in the Midwest for many years, very enthusiastic about his new venture. All the best and have a safe and terrific Independence Day!

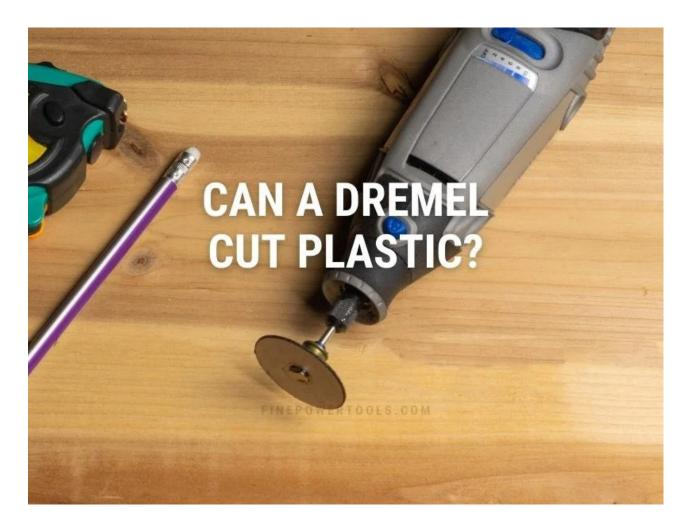


Individual track links in 1/35 scale shouldn't be as difficult to use as their real-life counterparts. The entire goal of SC3D is to capitalize on your fun time. Our sole purpose is to provide you with an easy-to-assemble product at a fair price.

SC3D, and Scale Colors acrylic paint, are produced in the USA and are a Native American owned and operated business venture.

Thank you for supporting SC3D and Scale Colors!





I stumbled upon this info about cutting plastic with a dremel. It lists the tools, explains the process, and offers sone good tips. Well worth a visit>

The Dremel rotary tool is a staple in many DIY toolboxes. Among its <u>many uses</u> is cutting plastic. This task isn't difficult, but it does require some knowledge since you can ruin



your workpiece if you do it incorrectly.

https://www.finepowertools.com/grinders/cutting-plastic-with-dremel/





Small Subjects is a podcast devoted to discussing big topics in the worlds of scale modeling, diorama-building, and sculpting and painting miniature figures, as well as presenting interviews with some of the top artists in the field, including every era, and ranging from historical to fantasy subjects.

http://www.boxdioramas.com/smallsubjects



Don't forget about the **Zoom call reminiscence** up on the club web page in 3 parts for ease of viewing; <u>http://www.amps-chicago.org/PhotosMeetings.htm</u>

For a meeting by meeting description go here:

http://www.amps-chicago.org/News.htm

tos try this:

http://www.amps-chicago.org/PhotosMeetings.htm





These pictures are from the 105th anniversary celebration of the battle of Cantigny at the 1st Div museum. The museum's "65 Years" display is also setup in the lobby thru Veterans Day. Nearly 500 artifacts are arranged to celebrate the parks 65th year in existence.

































Ron Damratowski —

Tamiya M48—Verlinden figures & extras —Original build



MAY SHOW AND TELL


Chuck Aleshire — Tamiya "Officers in a conference" '72-73



Chuck Aleshire — Tamiya PZ4J from 1978:" '72-73



Tommy K — Takom Flak Panther—sprayed markings, Trees by the Scenic Factory. Figure is from the Tamiya Marder kit w/Hornet head. Static grass for the base.







FlakPanzer turret

Paul LaRock— Squadron/Encore Polish Armored Car 1992-94. First build returning to the hobby. Spray can finish with brush follow up



Lee—Tamiya T -34 1/35th. Bought in Korea in '89, to build for the intel shop



Mike Kinowski — Minicraft Hetzer some PE added;

1/35th.





Dragon Geschultz wagon 38t/Bison Some added PE, Radios and "gizmology"!

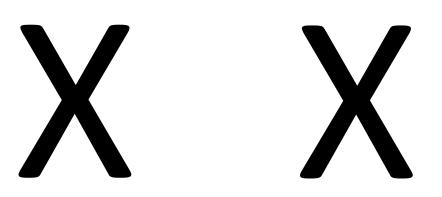


Mike Kinowski — Vintage build 1974 1/72 Hasegawa Panther



Charlie Scardon — Tamiya Jagdpanzer &

1/700 P1000RATTE



This was Charlies first meeting . Welcome! Somehow although Charlie brought two models, we failed to get pictures of them! We apologize and hope this does not keep you from coming back.

If you can send me any pictures I will include them in the next Newsletter. **Dan O'conner** — Vintage build 70's vintage build. He made the zimmerit from PLASTER.....









JULY MEETING





Coffee & Fat Pills— From Chuck in honor of his Birthday

Some of Dan's books for sale by Cap'n Ron.





Two models gifted by John Wendt (aka John Witt) for a club auction.

AMPS ChicagoLand

On September 8, 2007, 11 people met for the first time in Pat Keenan's living room, creating AMPS-Chicagoland. Since that day, AMPS Chicagoland has been an active chapter in the Armor Modeling and Preservation Society (AMPS) with members from Southern Wisconsin, throughout Illinois to Northwest Indiana. We specialize in all eras, scales and aspects of building military ground vehicle models. These subjects include tracked vehicles, wheeled vehicles, artillery and figures. Our members consist of novice to master level, so all are welcome in our fun and inviting environment.

The AMPS – Chicagoland Chapter's philosophy is that having a good time and enjoying oneself while engaging in the military modeling hobby is of paramount importance. This means we do NOT take the hobby or ourselves too seriously and its members our expected to "play nice with others". There's just no drama.

Model Club

For more information about AMPS Chicagoland, please visit our website at www.amps-chicago.org

NAME:			
ADDRESS:			
CITY:	STATE:		
ZIP CODE:	C	OUNTRY:	
PHONE:	100 Act		
E-MAIL:			
MEMBERSHIP TYPES	1 Year	2 Year	3 Year
Regular U.S.	□ (\$30)	□ (\$55)	□ (\$80)
Regular Canada/Mexico	□ (\$35)	□ (\$65)	□ (\$95)
Regular Rest of the World	□ (\$40)	□ (\$75)	□ (\$110)
Junior (17 or under)	□ (\$15)	□ (\$30)	□ (\$45)
Family Member*	□ (\$5)	□ (\$10)	□ (\$15)
*For anyone living at the same addre individual copy of Boresight but enjoy v long as he/she is accompanied by the re	endor discounts, website		
MEMBERS			10 10

All payments must be made in U.S. funds. AMPS accepts payments by check and money order, as well as PayPal. To join using PayPal, just visit the AMPS website:

www.amps-armor.org